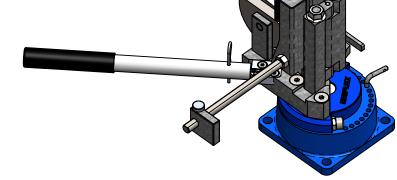
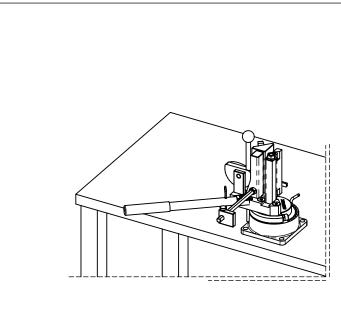
### nVent ERIFLEX Flexibar sizes [mm]:

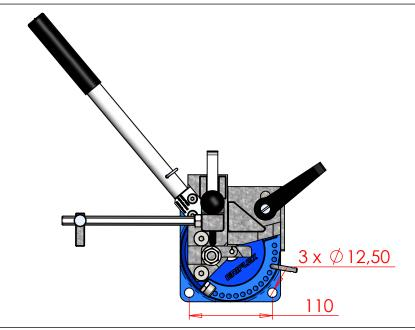
 $6x20x1 \Rightarrow 10x120x1 \text{ or } 12x100x1$ 


### A. Workbench:











- WARNING:

  1. NVent products shall be installed and used only as indicated in nVent product instruction sheets and training materials. Instruction sheets are available at <a href="https://www.nVent.com">www.nVent.com</a> and from your nVent customer service representative.

  2. NVent products must never be used for a purpose of their than the purpose for which they were designed or in a manner that exceeds specified load ratings.

  3. All instructions must be completely followed to ensure proper and safe installation and performance.

  4. Improper installation, misuse, misapplication or other failure to completely follow nVent's instructions and warnings may cause product malfunction, properly damage, serious bodily injury and/or death, and void your warranty.

1 OF 5

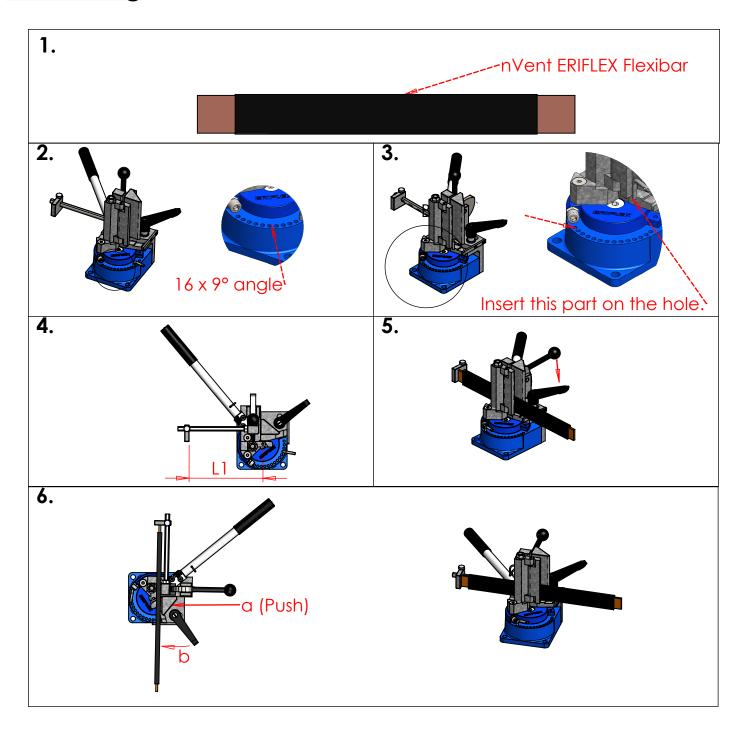
All governing codes and regulations and those required by the job site must be observed.

Always use appropriate safety equipment such as eye protection, hard hat, and gloves as appropriate to the application.





## **B. Bending**



- WARNING:

   nVent products shall be installed and used only as indicated in nVent product instruction sheets and training materials. Instruction sheets are available at <a href="https://www.nVent.com">www.nVent.com</a> and from your nVent customer service representative.
   nVent products must never be used for a purpose other than the purpose for which they were designed or in a manner that exceeds specified load ratings.

   All instructions must be completely followed to ensure proper and safe installation and performance.

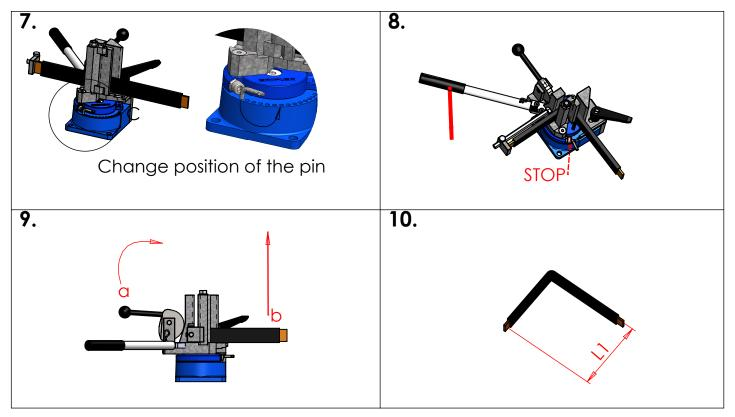
   Improper installation, misuse, misapplication or other failure to completely follow nVent's instructions and warnings may cause product malfunction, properly damage, serious bodily injury and/or death, and void your warranty.

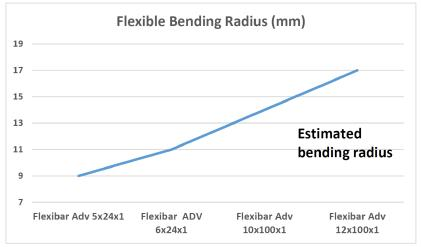
All governing codes and regulations and those required by the job site must be observed.

Always use appropriate safety equipment such as eye protection, hard hat, and gloves as appropriate to the application.









- WARNING:

  1. NVent products shall be installed and used only as indicated in nVent product instruction sheets and training materials. Instruction sheets are available at <a href="https://www.nVent.com">www.nVent.com</a> and from your nVent customer service representative.

  2. NVent products must never be used for a purpose of their than the purpose for which they were designed or in a manner that exceeds specified load ratings.

  3. All instructions must be completely followed to ensure proper and safe installation and performance.

  4. Improper installation, misuse, misapplication or other failure to completely follow nVent's instructions and warnings may cause product malfunction, properly damage, serious bodily injury and/or death, and void your warranty.

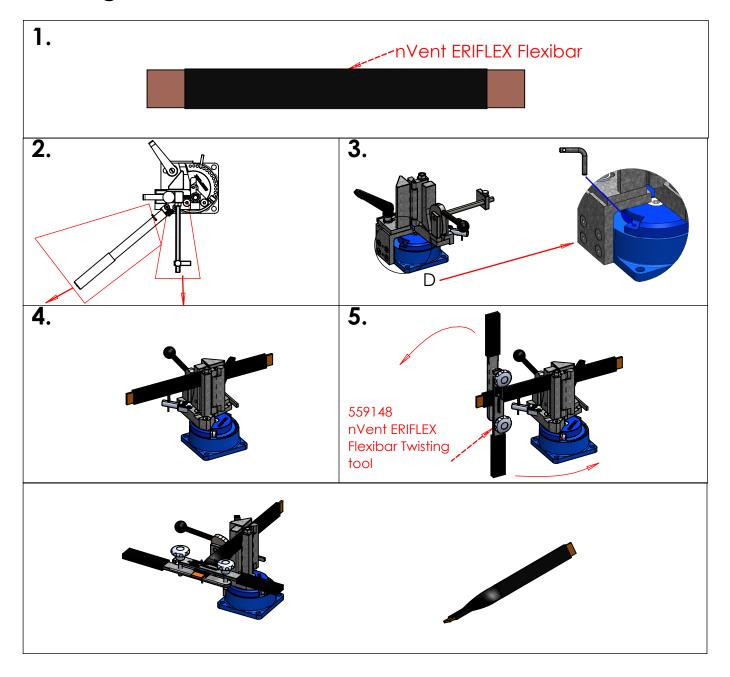
All governing codes and regulations and those required by the job site must be observed.

Always use appropriate safety equipment such as eye protection, hard hat, and gloves as appropriate to the application.





# C. Twisting



- WARNING:

  1. NVent products shall be installed and used only as indicated in nVent product instruction sheets and training materials. Instruction sheets are available at <a href="https://www.nVent.com">www.nVent.com</a> and from your nVent customer service representative.

  2. NVent products must never be used for a purpose of their than the purpose for which they were designed or in a manner that exceeds specified load ratings.

  3. All instructions must be completely followed to ensure proper and safe installation and performance.

  4. Improper installation, misuse, misapplication or other failure to completely follow nVent's instructions and warnings may cause product malfunction, properly damage, serious bodily injury and/or death, and void your warranty.

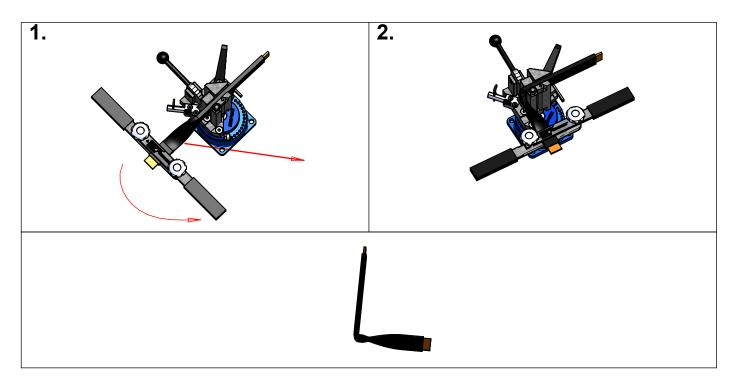
All governing codes and regulations and those required by the job site must be observed.

Always use appropriate safety equipment such as eye protection, hard hat, and gloves as appropriate to the application.



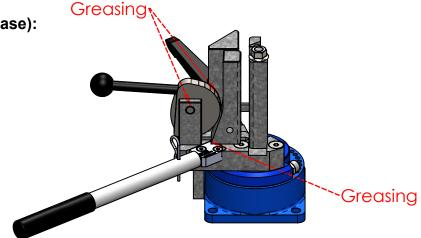


### **D. Twisting+Bending**



### E. Maintenance





- WARNING:

  1. NVent products shall be installed and used only as indicated in nVent product instruction sheets and training materials. Instruction sheets are available at <a href="https://www.nVent.com">www.nVent.com</a> and from your nVent customer service representative.

  2. NVent products must never be used for a purpose of their than the purpose for which they were designed or in a manner that exceeds specified load ratings.

  3. All instructions must be <a href="https://completely.followed">completely.followed</a> to ensure proper and safe installation and performance.

  4. Improper installation, misuse, misapplication or other failure to completely follow nVent's instructions and warnings may cause product malfunction, properly damage, serious bodily injury and/or death, and void your warranty.

All governing codes and regulations and those required by the job site must be observed.

Always use appropriate safety equipment such as eye protection, hard hat, and gloves as appropriate to the application.



