# SBLT500 / SBTT500 561144/561145

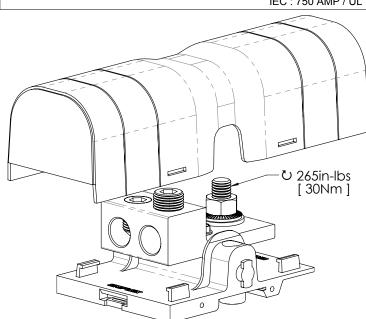


1000V AC/DC Short-Circuit Current Rating † 100 kA @ 600V

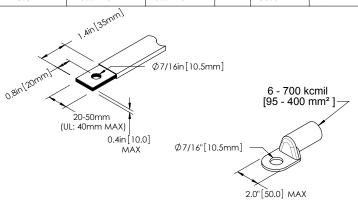
IEC<sup>®</sup> 60947-7-1 Ui: 1000V AC / 1500V DC Uimp: 12 kV lpk: 52 kA\* Icw: 28,8 kA rms 1s\*

### 561144: SBLT500

IEC: 750 AMP / UL: 500 AMP / CSA: 500 AMP

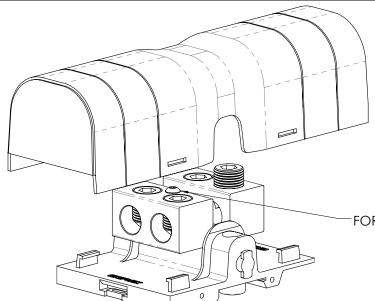


Ø	UL EC	IEC only	QTY	STRIP LENGTH	ರ
.600 in	6250 AWG	-	X2	1.2 in	168 in-lbs
15.3 mm	16120 mm²	16120 mm²		30.0 mm	19 N-m



### 561145 : SBTT500

IEC: 750 AMP / UL: 500 AMP / CSA: 500 AMP



Ø	UL IEC	IEC only	QTY	STRIP LENGTH	ರ
.60 in	6250 AWG	-	X2	1.2 in	168 in-lbs
15.3 mm	16120 mm²	16120 mm²		30.0 mm	19 N-m

FOR VOLTAGE MEASUREMENT ONLY 12 AWG / 4 mm<sup>2</sup> MAXIMUM 9 IN-LBS [1.0 N-M]

For IEC Short-Circuit applications the cable must be secured within 20cm of the terminal block See UL file E198301 for UL1059SA Short-Circuit current rating conditions

IEC current produced a temperature rise of less than 45K when used with appropriate and s incomments adequate cable(s)
WARNING:

cURus is a registered Recognized Component Mark of Underwriters Laboratories, Inc. UL is a registered trademark of Underwriters Laboratories, Inc.

IEC is a registered trademark of International Electrotechnical Commission CSA mark is a registered trademark of CSA Group Certification & Testing Inc.,

- NNINC:

  NVent products shall be installed and used only as indicated in nVent product instruction sheets and training materials. Instruction sheets are available at <a href="https://www.nVent.com">www.nVent.com</a> and from your nVent customer service representative.

  NVent products must never be used for a purpose other than the purpose for which they were designed or in a manner that exceeds specified load ratings. All instructions must be <a href="https://www.nvent.com/petelly/">com/petelly/</a> followed to ensure proper and safe installation and performance.

  Improper installation, misuse, misapplication or other failure to completely follow nVent's instructions and warnings may cause product malfunction, property damage, exidently injury and for death, and you'd you warranty. damage, serious bodily injury and/or death, and void your warranty

1 OF 2

All governing codes and regulations and those required by the job site must be observed.

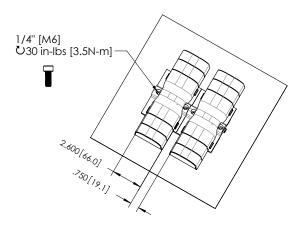
Always use appropriate safety equipment such as eye protection, hard hat, and gloves as appropriate to the application.

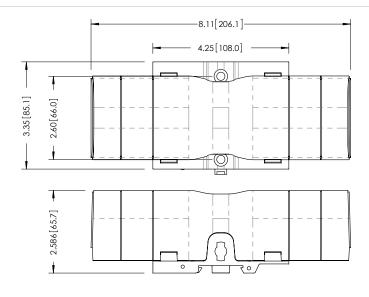
nVent, CADDY, ERICO CADWELD, ERICO CRITEC, ERICO, ERIFLEX, and LENTON are owned by nVent or its global affiliates. All other trademarks are the property of their respective owners. nVent reserves the right to change specifications without prior notice.



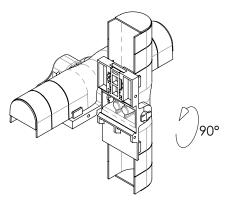


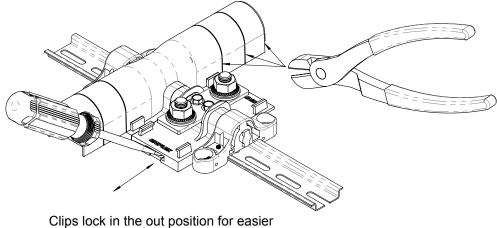
# SBLT500 / SBTT500 561144/561145





Easy Side-by-Side attachment





installation and removal

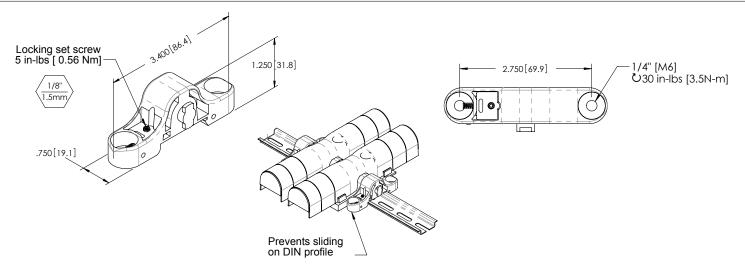
- Must be pushed in when installed on DIN profile

## NOTE:

- For multiple phase assemblies, join blocks together before installing on DIN profile When mounted on DIN profile end stops must be used on both ends of a set of blocks.

## **ACCESSORIES**

## **561138: SBLEC - END STOP**



nVent, CADDY, ERICO CADWELD, ERICO CRITEC, ERICO, ERIFLEX, and LENTON are owned by nVent or its global affiliates. All other trademarks are the property of their respective owners. nVent reserves the right to change specifications without prior notice.

2 OF 2



