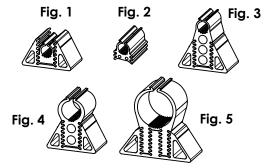
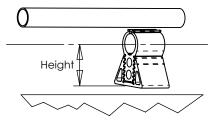
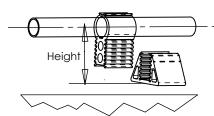
nVent CADDY Pyramid EPDM

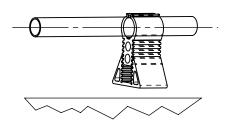
Rooftop Pipe Supports

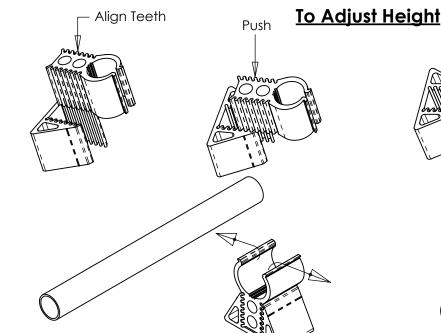


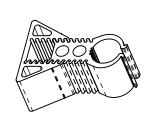
	Europe			Max Load	
U.S. Part No.	Part No.	Fig.	Description	Lbs	N
RPSE1H24	182365	1	1" Max Pipe, 1.75" - 4" High	170	750
RPSE1H		2	1" Max Pipe, 1" High	170	750
RPSE1H57	182370	3	1" Max Pipe, 5" - 7" High	250	1100
RPSE2H46	182375	4	2" Max Pipe, 4" - 6" High	250	1100
RPSE4H46	182380	5	4" Max Pipe, 4" - 6" High		



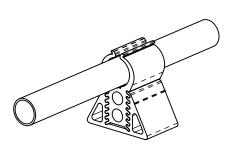












- RNING:

  Nent products shall be installed and used only as indicated in nVent product instruction sheets and training materials. Instruction sheets are available at <a href="https://www.nVent.com">www.nVent.com</a> and from your nVent customer service representative.

  NVent products must never be used for a purpose other than the purpose for which they were designed or in a manner that exceeds specified load ratings.

  All instructions must be <a href="https://completely">completely</a> followed to ensure proper and safe installation and performance.

  Improper installation, misuse, misapplication or other failure to completely follow nVent's instructions and warnings may cause product malfunction, properly damage, serious bodily injury and/or death, and void your warranty.

  Products that are manufactured using spring steel components shall be used only in a non-corrosive indoor environment.

  All pipe supports, hangers, intermediate components and structural attachments must ONLY be used as described herein and are NEVER to be used for any other purpose.

NOTE: All load ratings are for static conditions and do not account for dynamic loading such as wind, water or seismic loads, unless otherwise noted.

The customer is responsible for:

a. Conformance to all governing codes.
b. The integrity of structures to which the products are attached, including their capability of safely accepting the loads imposed, as evaluated by a qualified

engineer.

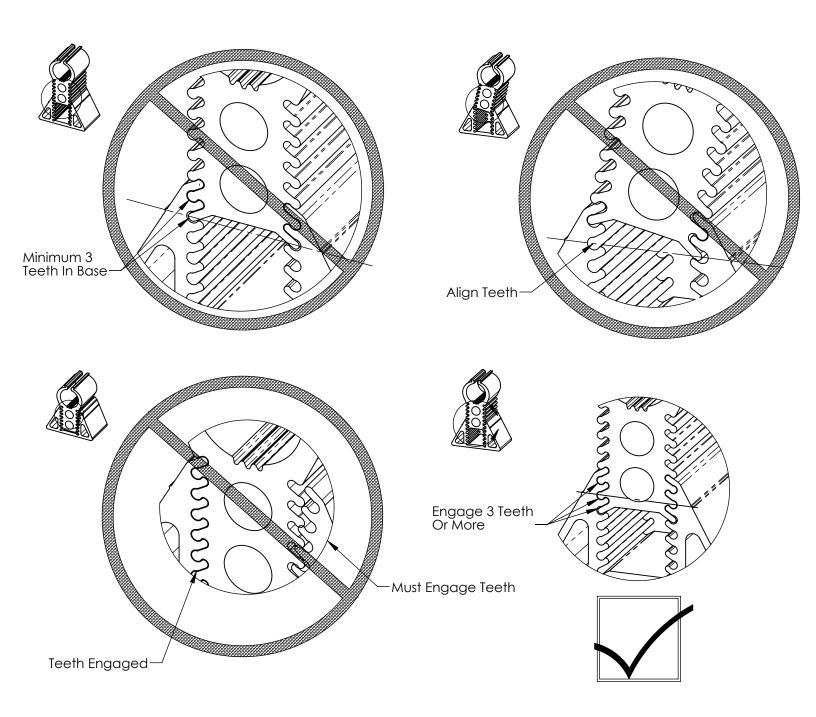
c. Using appropriate industry standard hardware as noted above.

SAFETY INSTRUCTIONS:
All governing codes and regulations and those required by the job site must be observed.
Always use appropriate safety equipment such as eye protection, hard hat, and gloves as appropriate to the application.













CF\$418\_D