

SBLL-800 LUG-TO-LUG POWER TERMINAL



CERTIFICATIONS









FEATURES

Tinned copper block allows for copper or aluminum conductor connections

Accessible studs allow for easy connection of sections of nVent ERIFLEX Flexibar or other conductors

Design allows for visual inspection of conductor and confirmation of connection

Adjustable transparent cover

Modular snap-together blocks for building multi-pole power blocks

Easily clips onto DIN rail or mounts to panel with screws

SBLEC Power Terminals Fixing Accessory required for direct panel mount

RoHS compliant

Halogen free

SPECIFICATIONS

			Table 1/5			
- · · · · · · · · · · · · · · · · · · ·	rticle umber	Finish	Max Current Rating, IEC	Max Current Rating, UL/CSA	Short Circuit Current Rating (SCCR)	Peak Short Circuit Current (Ipk)

SBLL-800	561136	Tinned	1250A	800A	100kA	75kA
----------	--------	--------	-------	------	-------	------

			Table 2/5			
Catalog Number	Article Number	Material	Number of Stud Connections	Stud Connection Conductor Width	Short Term Withstand Current (Icw) 1s	Stud Connection Wire Size
SBLL-800	561136	Copper, Thermoplastic	4	(2) 20 – 40 mm, (1) 50 – 80 mm	57.6kA	(2) #4 - 500 kcmil

			Table 3/5			
Catalog Number	Article Number	Stud Connection Compact Stranded Wire Size	Max Working Voltage, IEC (Ui)	Max Working Voltage, UL (Vin)	Height (H)	Width (W)
SBLL-800	561136	(2) 25 – 300 mm²	1000, 1500	1000	205.7mm	115mm

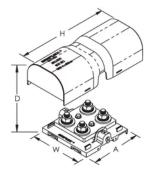
			Table 4/5			
Catalog Number	Article Number	Depth (D)	A	Unit Weight	Flammability Rating	Certification Details
SBLL-800	561136	75mm	108mm	0.7kg	UL® 94V-1	UL® 1059

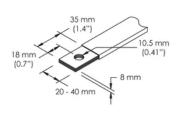
Table 5/5				
Catalog Number	Article Number	Complies With		
SBLL-800	561136	IEC® 60947-7-1		

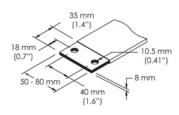
ADDITIONAL PRODUCT DETAILS

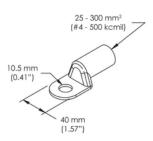
Power terminal connections are interchangeable and can be used as line side or load side connections.

Derating according to Ambient*	Temperature	(°C) to maii	ntain workir	ng temperati	ure of 85°C					
Ambient Temperature (°C)	30°	35°	40°	45°	50°	55°	60°	65°	70°	75°
Derating Coefficient (d)	1	1	1	0.94	0.88	0.82	0.75	0.67	0.58	0.47









WARNING

nVent products shall be installed and used only as indicated in nVent's product instruction sheets and training materials. Instruction sheets are available at www.nvent.com and from your nVent customer service representative. Improper installation, misuse, misapplication or other failure to completely follow nVent's instructions and warnings may cause product malfunction, property damage, serious bodily injury and death and/or void your warranty.



Our powerful portfolio of brands:

3